

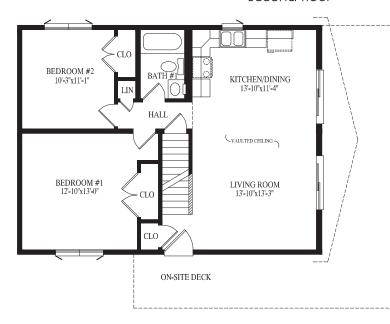


SOMERSETI

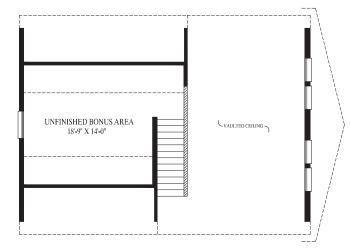


🖳 Somerset I

25' 7" x 34' 870 sq. ft. first floor 287 sq. ft. unfinished second floor



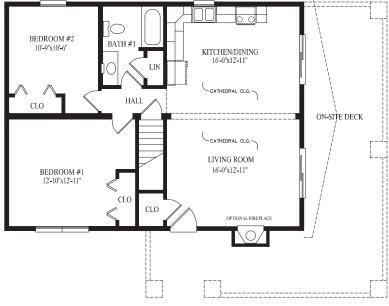






Aspen 27' 6" x 36' 993 sq. ft.

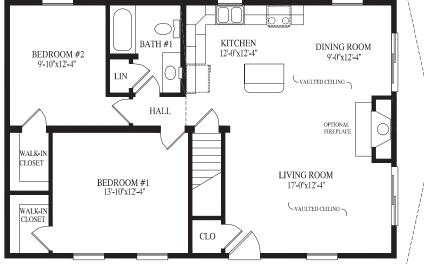
ASPEN

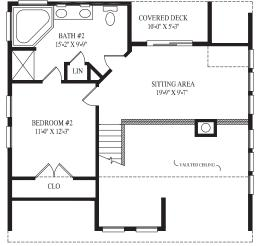


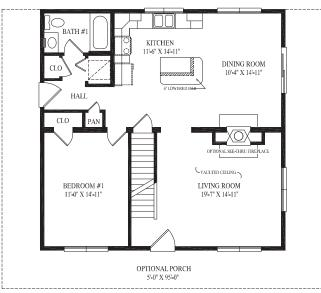














31' 6" x 32'

1008 sq. ft. first floor 530 sq. ft. proposed second floor 1538 total sq. ft.





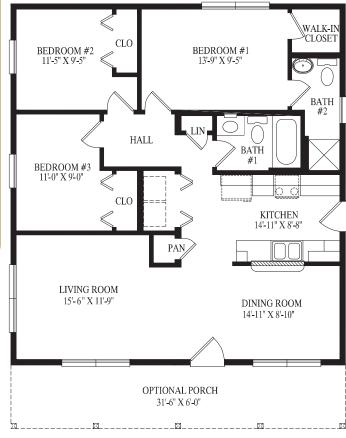
BRIDGETOWN



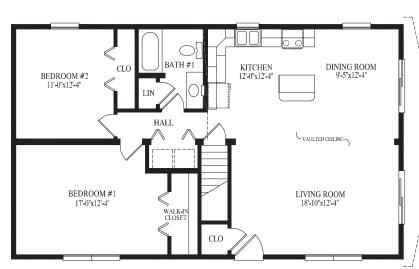


Bridgetown
31' 6" x 34'
1071 sq. ff 1071 sq. ft.





MAVERICK





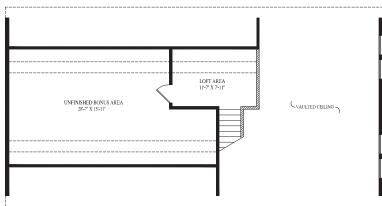


■ Maverick 26' 4" × 44' 1158 sq. ft.



TISBURY







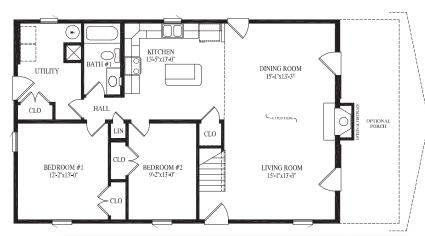
Tisbury

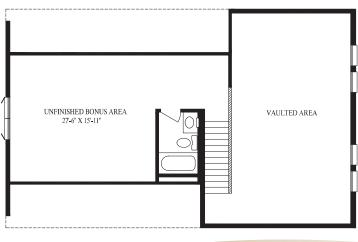
27' 6" x 52' 1430 sq. ft. first floor 501 sq. ft. unfinished second floor



Somerset II

27' 6" x 44' 1210 sq. ft. first floor 440 sq. ft. unfinished second floor





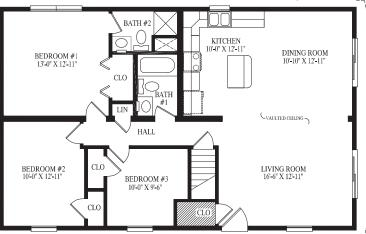






Kennebunk

27' 6" x 44' 1210 sq. ft.

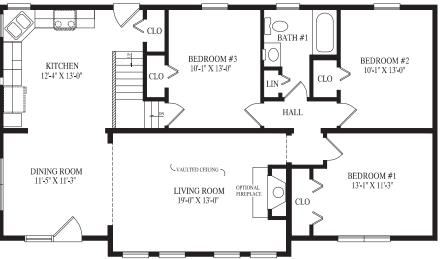


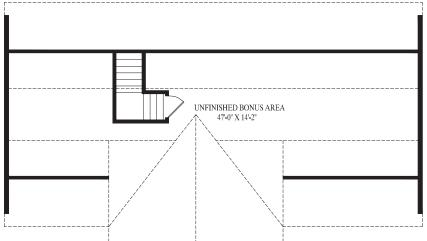




ADIRONDACK









Adirondack

27' 6" x 46' 1271 sq. ft. first floor 712 sq. ft. proposed second floor

\mathcal{B} OOTH BAY

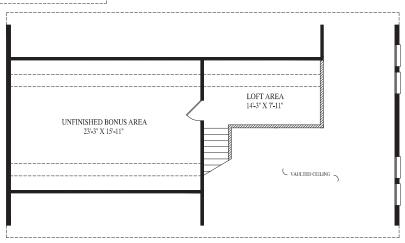






Booth Bay
27' 6" x 48'
1320 sq. ft. first floor 526 sq. ft. unfinished second floor



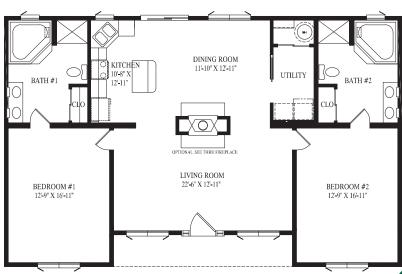




I Twin Peaks

31' 6" x 50' 1485 sq. ft.





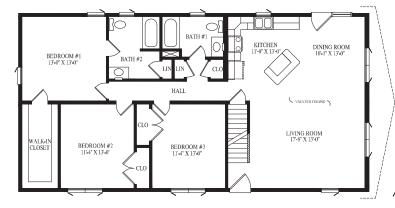
WIN PEAKS

SOMERSET III

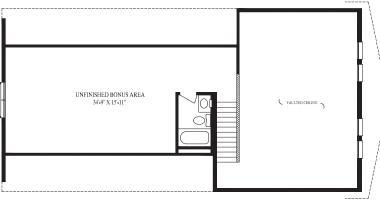


■ Somerset III

27' 6" x 54' 1485 sq. ft. first floor 590 sq. ft. proposed second floor



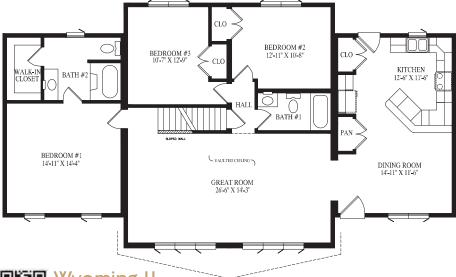






UNFINISHED BONUS AREA 16'-0" X 16'-5" VAULTED AREA

WYOMING II



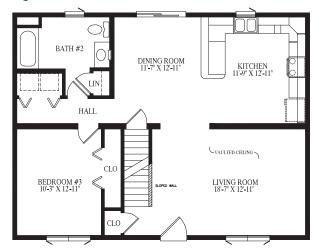
回题 Wyoming II

32' x 59' 2'

1641 sq. ft. first floor 290 sq. ft. unfinished second floor



MONTEREY





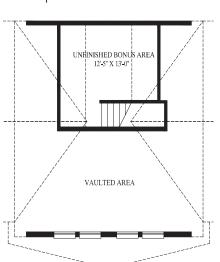
Monterey

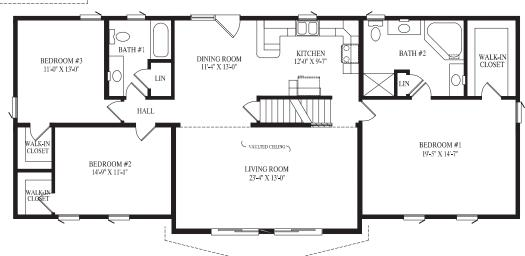
27' 6" x 36' 990 sq. ft. first floor 688 sq. ft. second floor 1678 sq. ft. total



Wyoming I

27' 6" x 64' 1683 sq. ft. first floor 186 sq. ft. unfinished second floor







WYOMING I



Popular Exterior Options...



7/12 Cathedral Ceiling with Trapezoid Windows



7/12 Vaulted Ceilings with Trapezoid Windows



9/12 Vauled Ceiling with Trapezoid Windows and Sliding Glass Doors



9/12 Vaulted Ceiling with Custom Trapezoid Windows



12/12 Vaulted Ceiling with Trapezoid Windows over Windows



12/12 Vaulted Ceiling with Trapezoid Windows over Sliding Glass Doors



12/12 Vaulted Ceiling with Trapezoid Windows over Windows with Chimney



36" High Sloped Railing



36" High Sloped Wall

Great Homes Start With Quality Products...



















NOTE: All renderings are artist's concepts only and may vary from actual home.



Professional Building Systems, Inc.

200 Custom Avenue

Middleburg, PA 17842

Phone (800) 837-4552

info@pbsmodular.com

www.pbsmodular.com

Builders/Developers are not agents of Professional Building Systems.